

PIONEER EXPEDITIONS











ITINERARY

Madagascar • Adventure Honeymoon

14 DAYS • 13 NIGHTS + BEACH EXT

Antananarivo - Andasibe - Antsirabe - Ranomafana National Park - Mananantana River - Anja Park - Tsaranoro -**Ambositra - Beach Extension**

This itinerary can be tailored to suit your exact requirements

HIGHLIGHTS

TOUR ESSENTIALS

- Witness the Milne Edwards Sifaka in Ranomafana, an endemic to the striking Eastern rainforests.
- Canoe down the peaceful Faraony River which flows from the central highlands down into the Indian Ocean.
- Uncover the highlands and visit the famous Ring Tailed lemurs of the Anja Conservation Reserve, before exploring the spectacular Tsaranoro Valley.
- Experience a paradise ending at beautiful Anjajavy, with some fantastic activities, wildlife & gorgeous beaches.

Tour Style Adventure Honeymoon

Tour Start Antananarivo

Tour End Antananarivo

Accommodation Hotel, Lodge,

Camping, Bungalows

Included Meals 13 Breakfasts, 3 Lunches, 12 Dinners

Difficulty Level Medium

Notes Private/Tailormade Trip

ROMANCING, EXPLORING & ESCAPING

Tailor your perfect honeymoon with our experts. This active honeymoon idea is the perfect combination of adventure by foot, canoe, train and 4WD through the diverse landscapes. Before unwinding in one of Madagascar's exclusive beach destinations.



MADAGASCAR an overview

Madagascar is a one-off; there is no other place like it. Its landscapes, animals and plants are simply fantastic! Near the equator with an astonishing array of habitats, ranging from rainforests to deserts and from mountain tops to mangrove swamps, it is one of the most important countries for biodiversity on the planet. The tropical climate is a perfect host to the process of nature and, like nowhere else, the variety and richness of life has flourished. We will see much of the unique flora and fauna of Eastern Madagascar on this great tour.

WHY PIONEER EXPEDITIONS?

We are driven by a passion for adventure travel and wildlife which we love to share, it's reflected in our uniquely wonderful itineraries. We can offer you new experiences that no one else can provide and we create for you, the most incredible adventure holidays imaginable.

Madagascar is truly our specialty; we know it inside-out, in order to provide you with your dream Madagascan adventure... so you can enjoy it as much as we do! No one can organise dream holidays with a difference quite like Pioneer Expeditions.

ITINERARY





DAY 1: Tongasoa eto Antananarivo!

After arriving in Antananarivo (or Tana, as it is known by the locals), you will be met at the airport and transferred to your hotel.

Antananarivo is the capital and largest city in Madagascar. It is buzzing with activity and full of people flooding the streets, selling everything you could imagine! Tana (as the locals call it) resembles a Mediterranean hill town and exploring its rich cultural and architectural sites on foot is relatively easy (as long as you are willing to climb hundreds of ancient stone steps). It is a hectic city though and we would recommend a driver / guide if you want to explore this city.





Overnight: **Hotel**



Meals: **N/A**



Distance:
Airport Transfer



Activity: **Personal Preference**

DAY 2: Heading to Andasibe National Park to experience our first encounter with lemurs!



This morning we will set off to the Andasibe-Mantadia National Park (previously known as Perinet) where you will spend 1½ days exploring this wonderful environment. En-route we will stop at a farm specialising in Madagascan reptiles and butterflies, before arriving at our hotel. This afternoon you will get a chance to stroll around the private reserve of Vakona Lodge with the opportunity to spot lemurs and crocodiles. This evening, take a twilight/nocturnal walk, looking out for the nocturnal species of lemur by catching their eyes in the torchlight.



Overnight: **Hotel**



Meals: **B, D**



Distance:
150km (4hrs Driving)



Activity: Wildlife Encounters

DAY 3: Discovering the beauty and wildlife of the unforgettable Andasibe National Park

Today we will explore Andasibe National Park.

Andasibe-Mantadia National Park (formerly known as Perinet) is a 155 square kilometer protected area, about 150 km east of Antananarivo (approx. a three hour drive) consisting principally of primary growth forest. These are home to the teddy bear-like Indri, the largest of Madagascar's lemur species, as well 11 lemur species in total and a wide array of bird life too. Listening to the piercing yet melancholy cry of the Indri in the morning is an evocative experience and for those who are prepared to follow them through the thick rainforest, the reward is often a close-up view of these beautiful creatures. This National Park was inscribed in the World Heritage Site in 2007 as part of the Rainforests of the Atsinanana.





Overnight: **Hotel**



Meals:



Distance: **N/A**



Activity: Walking and Wildlife



Day 4: Heading south to the charming towns of Antsirabe & Ambatolampy

After breakfast you will meet your guide and we will set out by car to Antsirabe.

Antsirabe is a tidy, well maintained town which combines the tranquility of a small European provincial town with the exuberance of traditional Malagasy buildings. The third largest city in Madagascar, Antsirabe is known for its relatively cool climate (as the rest of the central region of the country), its industry and the high concentration of pulled rickshaws.



Along the way you can choose to stop off and visit Ambatolampy (the biggest town between Tana and Antsirabe) where we may get the chance to see craftsmen building aluminium pots amongst other things. Alternatively, if time allows, you can also visit Lake Tritriva which is a 2 hour round trip to a stunning lake of volcanic origin with blue/green waters, surrounded by beautiful scenery — walking around the lake will take approximately 1 hour, during this time we will likely meet many local Malagasy people. Where we will stop and what you will do today will depend on your preferences. Today will be a great chance to experience Malagasy life on the road!



Overnight: **Hotel**



Meals



Distance: 310km (Around 7hrs Drive, excluding stops)



Activity: **Drive / Culture**

DAY 5: Lake Tritriva and Lake Andraikiba & Cycling back to Antsirabe

Today we will head by car to Anraikiba Lake. This reservoir provides the drinking water for Antsirabe. We will visit the lake and see the rice fields, fruit and vegetable plantations. We then head on, as we reach the village of Belazoo we will be able to see Mount Tritriva and we continue on to reach another, more spectacular lake – Lake Tritriva

This Crater Lake with its volcanic landscape was formed following the collapse of the now extinct volcano.

Nestled at an altitude of about 1880m to the hollow of a small mountain, Tritriva Lake is a very sacred lake with much history. We will learn about some of this history whilst we visit this area and local market. After a picnic lunch we will start our cycle – back to Antsirabe through multiple small villages and rice fields as we get to experience authentic Malagasy life.





Overnight: **Hotel**



Meals: **B, L, D**



Distance:

20km drive / 20 km

cycle.



Activity: **Culture/Cycle**



DAY 6: Arriving at the magnificent Ranomafana National Park

This morning we will set off for Ranomafana National Park

Ranomafana is particularly rich and beautiful, a mountainous subtropical park which contains lowland moist forest, cloud forest and high plateau forest and is the home to a large number of lemur species (13 in total), as well as 118 birds and more than 70 amphibians and reptiles so is really a great place to see some of the unique species living in Madagascar. Lemurs include the brown lemur, golden bamboo lemur and the exceptionally rare greater bamboo lemur which is relatively easy to see in Ranomafana. Wildlife viewing is good all year round but is most productive from mid-Sept to May.



We will stay just outside Ranomafana (just 10 minutes from the park entrance).



Overnight: **Hotel**



Meals:



Approx. Distance:
7 + hrs driving



Activity: Culture/Drive

DAY 7: Discovering the wildlife and beauty of Ranomafana National Park + Hot Springs



Today you have the opportunity to explore the enchanting Ranomafana National Park through lush rainforest and search for lemurs along some of the many easy mountainous tracks. There will be plenty of opportunities to see lemurs and much of the other wildlife first hand, as well as to enjoy the stunning cascades and waterfalls.



This afternoon we will spend a couple of hours kayaking on the Namorana River inside the National Park. This is a great opportunity to get off the beaten track and see the locals go about their daily business from the couples panning for gold, to the illegal bootleggers! It is also a perfect opportunity to see many of the water birds who inhabit on or around the river.



Overnight: **Hotel**



Meals: **B, D**



Approx. Distance: N/Δ



Activity: Wildlife and Exploring

DAY 8: Journey towards **Ambalavao**

Today we will head to Ambalavao.



Situated in tropical surroundings in the most southern part of the central highlands, near Fianarantsoa, Ambalavao is noted for its houses with wooden balconies with elaborate carvings and tiled roofs. It is also known for its lively cattle market on Monday and Thursdays on the outskirts of town where you will be able to see a large number of Zebu and herdsmen on the roads.





Overnight: **Hotel**



Meals. **B. D**



Approx. Distance: **3hrs Drive**



Activity:

Culture and Rafting

DAY 9: Begin thrilling descent of the Manantanana River in search of crocodiles!

Today we arrive at the edge of the Mananatanana, in the village of Iarintsena. This village is actively involved in the development of rural tourism.

After preparing our boats, we board the kayak or raft for our new adventure.

The first crocodiles are waiting for you, only a few minutes after departure. Over the course of the day, you will see even more crocodiles, although you have to remain quiet and calm due of the timid nature of this elite predator, which is still hunted for its meat, skin and oil.

Bury yourself in the heart of a fascinating world. A calm river that weaves between high granite walls. It is home to numerous crocodiles, which can be regularly seen sunbathing and living in relative harmony amongst the riverside population. Hunting has made them wary of humans, but in recent years their number seem to be increasing, decreasing pressure on the species and allowing them to roam more freely. Our trips also help to promote their presence, encouraging local people to protect them from poaching.



In the evening, we will set up our camp to face the mountain of "lying woman" that dominates the Antsakaviro reserve.



Overnight: **Camp**



Meals: **B, L, D**



Approx. Distance:



Activity: **Kayaking**

DAY 10: Visit Antsakaviro Village + continue Manantanana River adventure

The reserve is only 1 km from the camp and we will enjoy using the rays of the sunrise to guide us to the remains of this forest, which is set in gigantic puzzle blocks.

Antsakaviro village is a reserve initiated by a local association. Ideally located at the foot of the 'woman lying," it deserves our support. The ring-tailed lemurs may be waiting for you at the foot of this huge cliff face that gives its character to this spectacular site. The reserve is relatively small, being on twenty hectares and the villagers have begun restoring the site by replanting endemic species on the edge of the forest.

It is a great opportunity to encourage local people to protect the natural heritage of their land and is also a beautiful walk in the shadow of the impressive mountainside of Antsakaviro. On the way, we will discover many graves, including the impressive standing stones called the vatolahy, which means locally "the male stone", and stand as a tribute to the tumultuous past of this region.



We will arrive back at camp at approximately 10:30 from here we paddle a short distance to our picnic area which is often visited by crocodiles. From here we only have a few more miles to the finish of our descent. We will arrive 400 meters away from where we met our car and driver, from which we will head back to Ambalavao.



Overnight: **Hotel**



Meals: **B. L. D**



Approx. Distance:



Activity: **Culture and Kayaking**

DAY 11: Discovering wildlife at Anja Reserve and heading to the extraordinary Tsaranoro Valley

After breakfast, we will start our drive to Anja Park, which lasts a little more than 3 hours.

Created in 2001 and located near Ambalavao, the Anja Community Reserve is a woodland area and freshwater lake, at the base a large cliff. Most of the reserve is dominated by fallen rocks and boulders but interestingly there are two small caves providing habitat for bats and owls. The reserve was created to help preserve the local environment and wildlife and is one of the more touristy places you visit, however is perfect for lovers of walking and wildlife and offers a unique occasion to interact with 'wild' ring-tailed lemurs somewhere between tamed and familiar!



After visiting the reserve we will drive to our next destination – the Tsaranoro Valley (approx. 2 hrs away). This afternoon we can explore on a short trekking adventure or simply relax. Our accommodation here will be a traditional bungalow situated at the foot of Tsaranoro's cliff.

This afternoon we will be able to go on a short trek to explore the area or simply relax.



Overnight: **Bungalow**



Meals:



Distance: 200km (Approx. 6hrs Driving time)




Activity: **Driving, Wildlife and Exploring**

DAY 12: Exploring the remarkable natural beauty of **Tsaranoro Valley**

We will spend today exploring this stunning area on foot and meeting all the locals.

Visiting the Tsaranoro Valley is a fantastic opportunity to see Madagascar in all its natural glory. Prepare to be enchanted by the astounding landscapes, stunning red land and the beautiful and awe-inspiring Massif of Andringitra. You will be able to see many kinds of orchids, three sorts of palms including one kind which is endemic to the Andringitra, chameleons, lizards, snakes, batrachians, birds including the famous peregrine falcon as well as the especially friendly Catta (ring-tailed) Lemurs living in small families around the camp. The spectacular rock walls of the massif and the mind-blowingly beautiful valley offer numerous climbing routes and hiking trails and a thriving village which can be visited.





We will also have the chance to visit the base for our local agents reforestation effort (a passion which is shared (via wood-en-stock) by Pioneer Expeditions). Here we will have the opportunity to visit and see the reforestation effort for ourselves. Depending on the time of year we may also get to plant some young saplings.



Overnight: **Bungalows**



Meals:



Distance:



Activity: Exploring and Wildlife

DAY 13: Heading back up to Ambositra

Today we must start our long journey back to Tana, so we will head to Ambositra.

Ambositra is a city in central Madagascar. High on a plateau surrounded by misty green peaks, It is also the arts-and-crafts capital of Madagascar and there are over 25 artisans' shops, selling woodcarvings, raffia baskets, polished stones, marquetry (objects inlaid with colored woods) and paintings. Ambositra is a picturesque and lively town, full of tall red-brick Betsileo houses lining its crooked streets.



Overnight: **Hotel**



Meals:



Approx. Distance: **275km (10hrs Drive)**



Activity: **Drive and Culture**

DAY 14: Arrival back in Antananarivo

We will head back to Tana today. You will have time to visit the handicraft market in Tana and enjoy the rest of the day as wish.



Overnight: **Hotel**



Meals:



Approx.Distance: 270km (7hr Drive)



Activity: **Personal Preference**

ACCOMMODATION at a glance

	Location	Accommodation	Example
Night 1	Antananarivo	Hotel	Relais des Plateaux
Night 2 & 3	Andasibe	Hotel	Andasibe Hotel
Night 4 & 5	Antsirabe	Hotel	Chambres des Voyageurs
Night 6 & 7	Ranomafana	Hotel	Thermal Hotel
Night 8	Amblavao	Hotel	Zongo Hotel
Night 9 & 10	Amblavao	Camping	Camping
Night 11 & 12	Tsaranoro Valley	Bungalow	Tsarasoa
Night 13	Ambositra	Hotel	Hotel L'Artisan
Night 14	Antananarivo	Hotel	Palissandre Hotel
Beach options as below	various		



Adventure Honeymoon

BEACH EXTENSION 1

Feel free to **contact us** for more information on all of our Madagascar Extensions. Alternatively, browse through our extension document, available from our website.

ANJAJAVY - 6D / 5N

DAY 15 – 19 : Anjajavy – one of the most romantic destinations in Madagascar!



You will take the early morning flight, getting you to Anjajavy at 8.30am. Your journey starts as soon as you approach the landing strip of Anjajavy: you will overfly the forests, then the mangrove swamps, turn to your right above the sea and land on the red earth of the peninsula...

The transfer from the airport to the lodge will already enable you to encounter strange animals and to glimpse the baobabs.

On arrival at the lodge you will certainly be conquered by the luxuriance of the native vegetation visible in the oasis.

But it is only in the following 5 days that you will take full measure of the forest, the secret creeks, the sea which uncovers immense beaches at low tide, the moving mangroves and their mysterious birds, the jagged coral ruins on which only the wild trees of Madagascar are capable of growing...

These days are free to be spent at your own leisure.

Coral reefs, tsingy, pristine beaches and extensive mangroves will simply take your breath away. Many activities are available in Anjajavy, such as trekking, snorkeling, meeting the locals, visiting villages and discovering a glimpse of their development projects. As a honeymoon gift, a 30 minute massage will be offered for the both of you.







Overnight: **Hotel Anjajavy**



Meals: **B, D**



Distance: **Short Flight**



Activity: **Personal Preference**

DAY 20: Flight back down to Antananarivo

You will leave your piece of paradise and take the morning flight back to Tana. Upon arrival in Tana you will get a chance to visit the local handicraft market (if you are interested).



Overnight: **Hotel**



Meals: **B, D**



Distance: **Short Flight**



Activity: **Personal Preference**



DAY 21: End of Trip

Transfer to airport in time for flight home. If you are on the Air France or Air Kenya trip which leaves early morning of day 13, you can opt to have a day use room &/or driver/guide for the day (not included).



Overnight: **N/A**



Meals:



Distance:



Activity: Onward Journey/Flight Home

BEACH EXTENSION 2

ANAKAO OCEAN LODGE - 6D/7N

DAY 13: Heading to Tulear

Rather than heading North, today we we will head to Tulear.

Antsokoay

A stunning botanical park near Tulear, and home to the most exotic vegetation (spiny, thorny plants and trees) which have adapted to the scorching sun, extreme dryness and sandy soils of Madagascar's South West. This park was established in 1980 with the sole purpose to breed and grow plants and trees which are most at risk as a result of deforestation, and bushfires etc. A guided tour through the botanical trail is a great way to see much of the diverse South Western Madagascan flora.



Tonight we will sleep at the stuning Antsokoay Botanical reserve. There is a lovely pool to relax and the hotel offers the best food. Tonight you will be able to enjoy a nigh walk around the reserve. This is where your guide will leave you.

Arboretum Atsokay http://www.antsokayarboretum.org/en/







Overnight: **Hotel**



Meals: **B, D**



Approx. Distance: **10 hrs**



Activity: **Drive and Culture**



DAY 14: Experiencing the sea, beaches and beauty of ANAKAO

This morning you will transfer to the port where you will get the boat transfer to Anakao. Between June and September humpback whales and dolphins may be seen throughout the boat transfer.

Anakao

Anakao is a charming, small coastal fishing town surrounded by vegetation and pristine turquoise water. It is situated on the southwest coast of Madagascar, 35km south of Toliara

It is home to some lovely beach front hotels and offers diving, some great snorkeling as well as relaxation and discovery. There are plenty of brightly colored pirogues on the water which can be hired to take you to great snorkelling spots. Opposite Anakao is the beautiful island of Nosy Ve



ANAKAO Anakao Ocean Lodge www.anakao-madagascar.com





Please note, while you are at Anakao, your time is at your leisure and you are not accompanied by a Pioneer guide. Any activities you choose to do, including diving are at your own risk and have not been assessed by Pioneer Expeditions. The lodge is professionally run. .



Overnight: **Hotel**



Meals:



Approx. Distance:

1 ½ hr ferry



Activity: **Personal Preference**

DAY 15-16: Experiencing the sea, beaches and beauty of ANAKAO

Days at leisure



Overnight: **Hotel**



Meals:



Approx. Distance:



Activity: Personal Preference/Beach



DAY 17: Back to Antananarivo

This morning you will get an early ferry to Tulear (getting there for around 9 am). Depending on the time of your flight, we would have a guide pick you up from the port and you can enjoy a visit to the Spiny Forest and stop somewhere for a quick lunch before heading to the airport.

Spiny Forest

Just north of Ifaty you can find the Reniala Nature Reserve 'Spiny Forest', a remarkable habitat adapted to the heat and drought of the area giving it the resultant thorny &/or bloated drought resistant trees and plants. The spiny forests inland from Ifaty are of great interest to birdwatchers and botanical enthusiasts alike. Here you will be able to see some very large iconic Baobab trees, an abundance of birds (a true paradise for ornithologists) as well as possibly some locally endemic species such as the long-tailed ground roller and sub-desert mesite. This unique habitat is severely threatened by deforestation and by visiting these sites, you will not only enjoy some of the little remaining spiny forest in Madagascar, but also actively contribute to its conservation (the sites are currently not protected). A visit here can be organized by the hotel, and you can even travel there by pirogue – which we highly recommend.



Upon arrival to Tana you will be met and transferred to your hotel.

Relais des Plateaux http://www.relais-des-plateaux.com/







Overnight: **Hotel**



Meals: **B**



Distance: **Short Flight**



Activity: **Personal Preference**

DAY 18: End of Trip

Transfer to airport in time for flight home.



Overnight: **N/A**



Meals:



Distance: **N/A**



Activity: Onward Journey/Flight Home



BEACH EXTENSION 3

SAKATIA LODGE - 6D/5N

DAY 15: Nosy Be - Nosy Sakatia

This morning you will catch a flight to Nosy Be where you will be met and transferred by car and boat to Nosy Sakatia. Nosy Sakatia, an island away from an island is a nature's paradise.

Situated on the west coast of Nosy Be, Nosy Sakatia boasts unspoiled tropical flora and fauna. There are no roads, only foot paths on this small island of 6.5 km long and 2 km wide at its widest point. It is perfect for one to wonder and explore its beauty and deserted beaches. The island is fringed by spectacular coral reefs to be enjoyed by snorkelers and scuba divers alike.

(We recommend Sakatia Lodge as a laid back beach destination, on an island just off Nosy Be. There are however many other options if you prefer somewhere with a pool, on Nosy Be or on one of the other nearby islands).

Overnight Hotel







Please note, while you are at Nosy Sakatia, your time is at your leisure and you are not accompanied by a guide. Any activities you choose to do are at your own risk and have not been assessed by Pioneer Expeditions. We have stayed at the lodge and everything is professionally run. The dive centre is NAUI (National Association of Underwater Instructors) and DAN (Divers Alert Network) affiliated.

Please also there is no pontoon at Nosy Sakatia – so when disembarking the boat you can expect to get wet up until your knees. We recommend wearing shorts and sandals for the transfer.



Overnight: **Hotel**



Meals:



Distance: **2 hr boat ride**



Activity: **Boat, snorkeling, relaxing**

DAY 16-19: NOSY SAKATIA

Days at leisure - Full diving facilities are available at this lodge, you can also snorkel from the shore (where sea turtles feed on the sea grass). There are plenty of excursions you can opt to do, or simply relax on the beach.





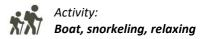
Overnight: **Hotel**



Meals: **B. D**



Distance: varies



DAY 20: End of Trip

Transfer to airport in time for flight home.



Overnight: **N/A**



Meals:



Distance: **N/A**



Activity:
Onward Journey/Flight Home



If this trip isn't quite what you are looking for, we can tailor itineraries to suit your exact requirements.

GETTING AROUND

- Transport will consist of 4x4, to give you the most authentic, off-the-beaten track experience. These vehicles are best at tackling the challenging roads that Madagascar primarily consists of.
- Madagascar is notorious for the unreliability of its domestic flights in terms of time. The flights schedules are always subject to change at anytime and often experience cancellations, which are not ideal when following a schedule; this makes it a lot more reliable to travel by road for the most part.
- Distances and times will of course be lengthy due to the vastness of the island and lack of good-quality road systems throughout the country. However, this all adds to the adventurousness of any Madagascar trip; but is definitely something to be aware of whilst travelling around Madagascar.





IMPORTANT INFORMATION

All meals as described (B=breakfast, L=lunch, D=dinner)
Accommodation as described English speaking Madagascan guide from day 2 –

Included

- day 14

 Local guide within Ranomafana National Park
- Canoe team
- All transfers
- Charter flights to Anjajavy
- All entrance fees
- All camping and canoe equipment
- Porters for trekking, you only carry your day pack

Not Included

- Meals other than mentioned
- ➤ International flights
- > Tips
- Personal expenses
- Alcoholic and soft drinks (water included)
- Sleeping bag











WHAT OUR CLIENTS HAVE SAID...

"For a honeymoon Madagascar can be a fantastic mix of idyllic eco friendly beach resorts and 'real travel' through a little explored country with stunning wildlife and scenery and lovely friendly people"

-Mr & Mrs Rolfe

"Personalised tour for just the 2 of us was fab, especially as i was unwell, and it was our honeymoon so it was lovely just the 2 of us Seeing and hearing the Indri in Andasibe...i will never forget that haunting sound!!Bakuba was amazing!!! Ocean View Anakao ...food incredible..."

-A. Mead



WHEN TO GO...

The majority of our Madagascar trips take place March to December, this is when Madagascar is at its best.

The weather and climate can change a lot throughout the year and when you go to experience this remarkable country, depends on your preferences.

Madagascar Autumn: March - May (Dry and Warm)

- After the rains have passed. Everything is lush and green and fertile
- March is great in the South West, but some roads in the North and West can still be recovering from the monsoon season.
- April and May is the perfect time to visit. Great wildlife, great weather and not too many tourists.

Madagascar Winter: June - August (Dry)

- This ideal season for trekking / activities as is the coolest time in Madagascar. Temperature vary in the different areas but typically around 20 degree C
- Evenings (especially in the highlands) can get very cool at night (10 degrees C)
- Good time for seeing lemurs, but due to the cooler weather smaller mammals and reptile will be less active
- July and August can be busier in the national parks due to school holidays.
- August and September are ideal for keen birdwatchers to visit Madagascar.

Madagascar Spring: Sept - November (Dry and Hot)

- September to November is highly popular, as even North Eastern Madagascar is dry now.
- August and September are ideal for keen birdwatchers to visit Madagascar.
- It is hotter with very little rain, great for spotting chameleons and lizards, but quite hot for trekking / activities in November temperatures start to rise rapidly.
- October is particularly perfect for witnessing baby lemurs.
- Main downside with this time of year is that it is the peak season so national parks are busier with more tourists

Madagascar Summer: **December – March** (Hot and Rainy Season)

- The rains start to come. The North East is still relatively dry in December and we offer many Christmas trips.
- January/February should definitely be avoided as it becomes monsoon season due to the heavy rainfall causing the already difficult roads to become muddy and impassable. The RN7 is still drivable so the 'classic' Madagascar route is still possible for those who can only travel in this season
- This is the best time of year for orchid lovers



"My favourite time of year is **May** because the rains have finished so everything is lush and green. You don't see many other tourists as they tend to go in September and October, but everything is just beautiful – it's pretty perfect."

Laurenne Mansbridge
Pioneer Director

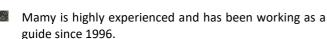


MEET THE GUIDES of Madagascar

Our guides are at the forefront of your trip, so it's important you know who will be looking after you and showing you the wonders of this extraordinary country. We pride ourselves on having talented, trustworthy, knowledgeable and caring local guides. We have both Naturalist guides and Adventurist guides who will make your trip even more special. Nobody knows Madagascar quite like them!



MAMY
NATURALIST GUIDE



- His main interests as a guide are fauna and flora, nature and landscapes, forestry, villages and cultures.
- His specialities are Birdwatching and Wildlife!



HERY
NATURALIST GUIDE

- Hery has worked as a guide since 2006, where he trained in the Ranomafana National Park.
- He has a passion for amphibians and reptiles as well as botany. Heri has a particular interest in Orchids!
- His specialties are in Plants and of course, Wildlife.



TOKY
NATURALIST GUIDE



JOE ADVENTURIST GUIDE

- Toky has been working a guide since 2014, having previously studied Tourism in Antsirabe.
- His main passions as a guide are: Flora and Fauna, Cultures, Geography and History.
- His specialties lie in Madagascan Culture and Geology as well as Wildlife.
- Following a considerably tough childhood, Joe has been happily and successfully working as a guide since 2005.
- His main passions as an adventurist guide are: rafting, kayaking, sea-kayaking as well as trekking.
- Following many years of experience, Joe's specialty lies in river-based activities and adventures.



ADDITIONAL INFORMATION

Activity Duration	2 – 5 hours per day
Season	March - December
Best Time To Go	September – December
Responsibility	As part of our commitment to responsible travel and in conjunction with Woodstock.org we finance a tree nursery and orchard in Italavina – which is a long term reforestation project.
Difficulty Level	Our grades have been designated based on our perception of the degree of physical activity you are likely to require to enjoy the adventure. These are only a guideline. This itinerary has a 'Medium' level (2 – 5 hours of activities per day). This means that you will need an average level of fitness.

THE PIONEER BOOKING PROCESS

Where do you go from here? Well, you can feel free to email us at info@pioneerexpeditions.com if you're interested in this trip, or any of our other expeditions from around the world. Visit our website www.pioneerexpeditions.com to unearth all of our other equally amazing trips and destinations.

1. Contact us -

We will be happy to answer any questions or enquiries you may have. From here we will begin to plan and put together your dream adventure holiday! Alternatively, on our website you will find our booking and enquiry forms; once filled in, we will be notified of your enquiry and will get back to you ASAP.

2. Leave everything to us -

Everything will be arranged and booked by us, but we will make sure to keep you updated every step of the way. In addition, we can arrange your international flights if needed, as we have access to competitive airfares. We can also arrange any additional tours or additional night's accommodation.

3. Wait for your adventure to begin -

Sit back and count down the days until your trip of a lifetime with Pioneer Expeditions. We'll handle all of the last minute preparations and provide you with everything you need. All practical information will be sent out to you, prior to your trip.

If you feel like altering this itinerary to suit your personal preferences, we can arrange all of that and more – just get in contact with us and let us know you requirements and wishes. From here, we can simply tailor-make your dream holiday.

